

Digital Speech Processing

Homework #1

Implementing Discrete Hidden Markov Model

Date: Oct. 3 2018

Revised by Alex H. Liu

Outline

- ▶ HMM in Speech Recognition
- ▶ Problems of HMM
 - Training
 - Testing
- ▶ Homework File Format
- ▶ Submit Requirement

HMM in Speech Recognition

Speech Recognition

- In acoustic model,
 - each word consists of syllables
 - each syllable consists of phonemes
 - each phoneme consists of some (hypothetical) states.

“青色” → “青(くーん)色(しき) ” → “く” → {s₁, s₂, ...}

Each phoneme can be described by a HMM (acoustic model).

Given a sequence of observation (MFCC vectors), each of them can be mapped to a corresponding state.

Speech Recognition

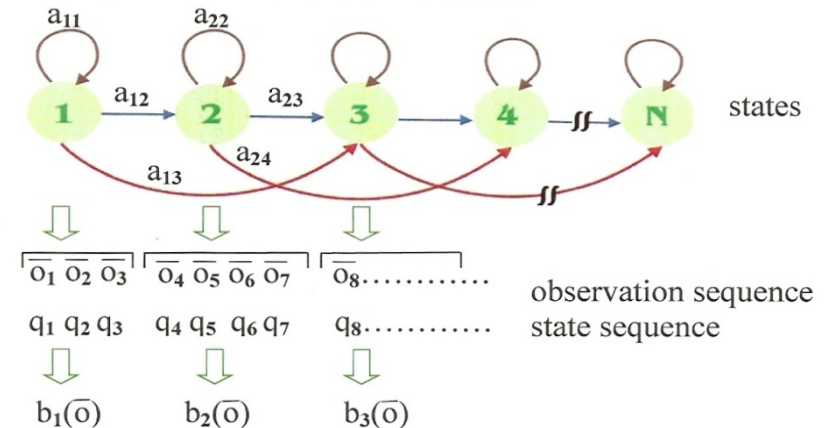
- Hence, there are state transition probabilities (a_{ij}) and observation distribution ($b_j [o_t]$) in each phoneme acoustic model(HMM).
- Usually in speech recognition we restrict the HMM to be a **left-to-right** model, and the observation distribution are assumed to be a continuous Gaussian mixture model.

Review

- **left-to-right**
- observation distribution are a **continuous** Gaussian mixture model

2.0 Fundamentals of Speech Recognition

Hidden Markov Models (HMM)



• Formulation

$\bar{o}_t = [x_1, x_2, \dots, x_D]^T$ feature vectors for frame at time t

$q_t = 1, 2, 3, \dots, N$ state number for feature vector \bar{o}_t

$A = [a_{ij}]$, $a_{ij} = \text{Prob}[q_t = j \mid q_{t-1} = i]$ state transition probability

$B = [b_j(\bar{o}), j = 1, 2, \dots, N]$ observation probability

$$b_j(\bar{o}) = \sum_{k=1}^M c_{jk} b_{jk}(\bar{o})$$

$b_{jk}(\bar{o})$: multi-variate Gaussian distribution for the k -th mixture of the j -th state

M : total number of mixtures

$$\sum_{k=1}^M c_{jk} = 1$$

$\pi = [\pi_1, \pi_2, \dots, \pi_N]$ initial probabilities

$$\pi_i = \text{Prob}[q_1 = i]$$

HMM : $(A, B, \pi) = \lambda$

General Discrete HMM

- $a_{ij} = P (q_{t+1} = j \mid q_t = i) \quad \forall t, i, j .$
 $b_j (A) = P (o_t = A \mid q_t = j) \quad \forall t, A, j .$

Given q_t , the probability distributions of q_{t+1} and o_t are completely determined.

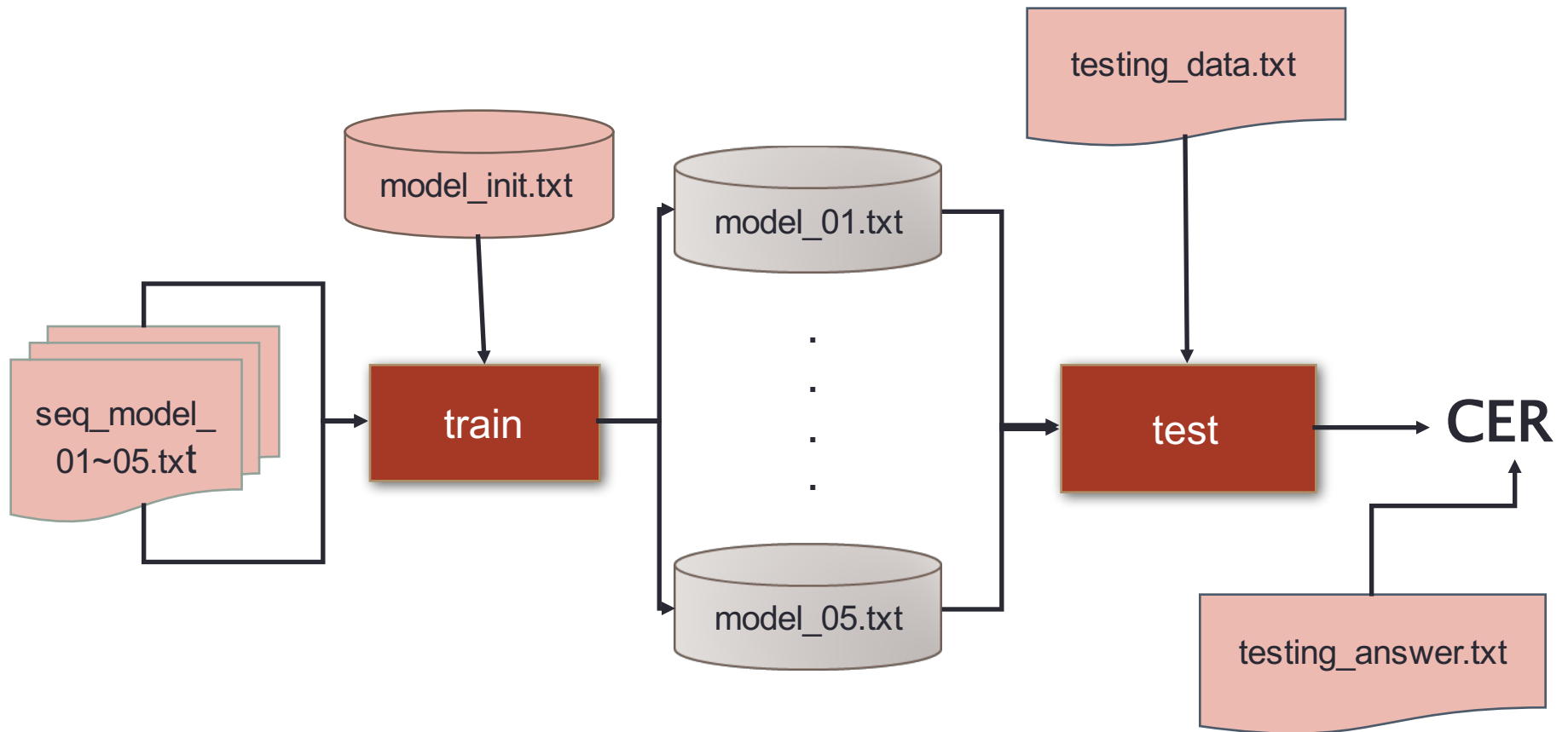
(independent of other states or observation)

HW1 v.s. Speech Recognition

	Homework #1	Speech Recognition
λ set	5 Models	Initial-Final
λ	model_01~05	“ < ”
$\{o_t\}$	A, B, C, D, E, F	39dim MFCC
unit	an alphabet	a time frame
observation	sequence	voice wave

Homework of HMM

Flowchart



Problems of HMM

- **Training**

- Basic Problem 3 in Lecture 4.0
 - Give O and an initial model $\lambda = (A, B, \pi)$, adjust λ to maximize $P(O|\lambda)$
 $\pi_i = P(q_1 = i)$, $A_{ij} = a_{ij}$, $B_{jt} = b_j[o_t]$
- Baum-Welch algorithm

- **Testing**

- Basic Problem 2 in Lecture 4.0
 - Given model λ and O , find the best state sequences to maximize $P(O|\lambda, q)$.
- Viterbi algorithm

Training

► Basic Problem 3:

- Give O and an initial model $\lambda = (A, B, \pi)$, adjust λ to maximize $P(O|\lambda)$
 $\pi_i = P(q_1 = i)$, $A_{ij} = a_{ij}$, $B_{jt} = b_j[o_t]$

► Baum-Welch algorithm

► A generalized expectation-maximization (EM) algorithm.

1. Calculate α (forward probabilities) and β (backward probabilities) by the observations.
2. Find ϵ and γ from α and β
3. Recalculate parameters $\lambda' = (A', B', \pi')$

http://en.wikipedia.org/wiki/Baum-Welch_algorithm

Forward Procedure

- **Forward Procedure(Forward Algorithm):** defining a forward variable $\alpha_t(i)$

$$\begin{aligned}\alpha_t(i) &= P(o_1 o_2 \dots o_t, q_t = i | \lambda) \\ &= \text{Prob}[\text{observing } o_1 o_2 \dots o_t, \text{ state } i \text{ at time } t | \lambda]\end{aligned}$$

- Initialization

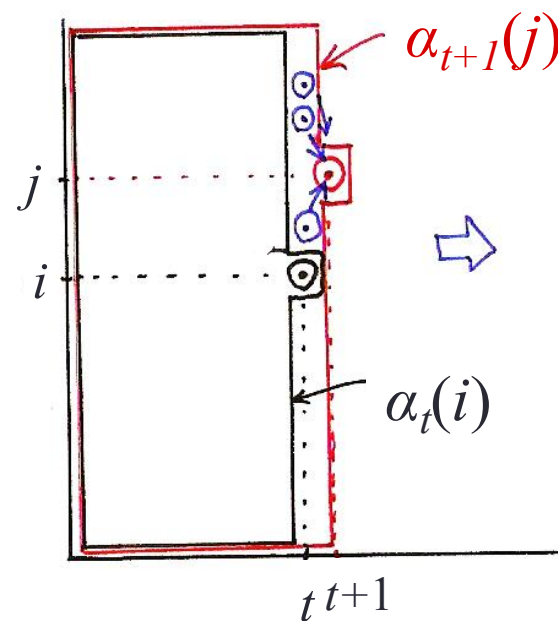
$$\alpha_1(i) = \pi_i b_i(o_1), \quad 1 \leq i \leq N$$

- Induction

$$\begin{aligned}\alpha_{t+1}(j) &= \left[\sum_{i=1}^N \alpha_t(i) a_{ij} \right] b_j(o_{t+1}) \\ 1 \leq t &\leq T-1 \\ 1 \leq j &\leq N\end{aligned}$$

- Termination

$$P(\bar{O} | \lambda) = \sum_{i=1}^N \alpha_T(i)$$



Forward Algorithm

Forward Procedure by matrix

- Calculate β by backward procedure is similar.

- **Backward Algorithm** : defining a backward variable $\beta_t(i)$

$$\begin{aligned}\beta_t(i) &= P(o_{t+1}, o_{t+2}, \dots, o_T | q_t = i, \lambda) \\ &= \text{Prob}[\text{observing } o_{t+1}, o_{t+2}, \dots, o_T | \text{state } i \text{ at time } t, \lambda]\end{aligned}$$

- Initialization

$$\beta_T(i) = 1, \quad 1 \leq i \leq N$$

- Induction

$$\beta_t(i) = \sum_{j=1}^N a_{ij} b_j(o_{t+1}) \beta_{t+1}(j)$$

$$t = T-1, T-2, \dots, 2, 1, \quad 1 \leq i \leq N$$

See Fig. 6.6 of Rabiner and Juang

Calculate γ

- Define a new variable $\gamma_t(i) = P(q_t = i \mid \bar{O}, \lambda)$

$$\gamma_t(i) = \frac{\alpha_t(i)\beta_t(i)}{\sum_{i=1}^N \alpha_t(i)\beta_t(i)} = \frac{P(\bar{O}, q_t = i \mid \lambda)}{P(\bar{O} \mid \lambda)}$$

Should be a $N \times T$ matrix your code!

Calculate ε

The probability of transition from state i to state j given observation and model.

$$\begin{aligned}
 \varepsilon_t(i, j) &= P(q_t = i, q_{t+1} = j \mid \bar{O}, \lambda) \\
 &= \frac{\alpha_t(i) a_{ij} b_j(o_{t+1}) \beta_{t+1}(j)}{\sum_{i=1}^N \sum_{j=1}^N [\alpha_t(i) a_{ij} b_j(o_{t+1}) \beta_{t+1}(j)]} \\
 &= \frac{\text{Prob}[\bar{O}, q_t = i, q_{t+1} = j \mid \lambda]}{P(\bar{O} \mid \lambda)}
 \end{aligned}$$

Totally $T - 1$ matrices (Each $N \times N$).

Accumulate ε and γ

- Recall $\gamma_t(i) = P(q_t = i \mid \bar{O}, \lambda)$

$\sum_{t=1}^{T-1} \gamma_t(i)$ = expected number of times that state i is visited in \bar{O} from $t = 1$ to $t = T-1$

= expected number of transitions from state i in \bar{O}

$\sum_{t=1}^{T-1} \varepsilon_t(i, j)$ = expected number of transitions from state i to state j in \bar{O}

Re-estimate Model Parameters

$$\lambda' = (A', B', \pi')$$

$$\pi_i = \frac{\sum \gamma_1(i)}{N}, \text{ where } N \text{ is number of samples}$$

$$a_{ij} = \frac{\sum \varepsilon(i, j)}{\sum \gamma(i)} = \frac{E[\text{Number of Transition from } i \text{ to } j]}{E[\text{Number of Visiting state } i]}$$

$$b_i(k) = \frac{\sum_{O=k} \gamma(i)}{\sum \gamma(i)} = \frac{E[\text{Number of Observation } O = k \text{ in state } i]}{E[\text{Number of Visiting state } i]}$$

Accumulate ε and γ through all samples!!

Not just all observations in one sample!!

Testing

- Basic Problem 2:
 - Given model λ and O , find the best state sequences to maximize $P(O|\lambda, q)$.
- Calculate $P(O|\lambda) \doteq \max P(O|\lambda, q)$ for each of the five models.
- The model with the highest probability for the most probable path usually also has the highest probability for all possible paths.

Viterbi Algorithm

Complete Procedure for Viterbi Algorithm

- Initialization
- Termination

$$\delta_1(i) = \pi_i b_i(o_1), \quad 1 \leq i \leq N$$

$$P^* = \max_{1 \leq i \leq N} [\delta_T(i)]$$

- Recursion

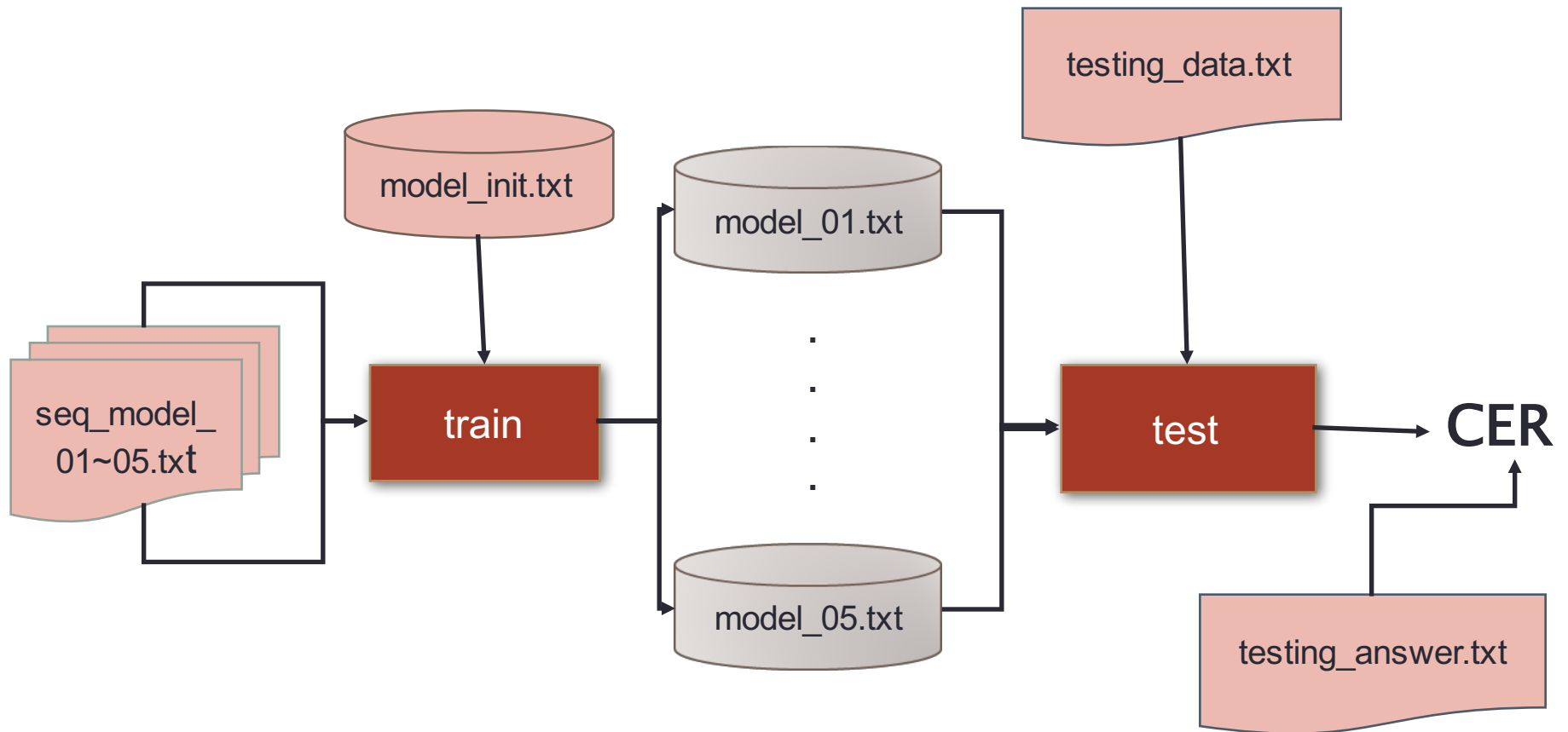
$$\delta_t(j) = \max_{1 \leq i \leq N} [\delta_{t-1}(i) a_{ij}] \cdot b_j(o_t)$$

$$2 \leq t \leq T, \quad 1 \leq j \leq N$$

$$\delta_t(i) = \max_{q_1, q_2, \dots, q_{t-1}} P[q_1, q_2, \dots, q_{t-1}, q_t = i, o_1, o_2, \dots, o_t | \lambda]$$

= the highest probability along a certain single path ending at state i at time t for the first t observations, given λ

Flowchart



File Format

test_hmm.c

- ▶ An example of using hmm.h (include I/O functions) and Makefile (a script to compile your program).
- ▶ Type "make" to compile, type "make clean" to remove executable.
- ▶ Please use the hmm.h provided by TA.
- ▶ If C++11 is used, add the flag -std=c++11 in your makefile.

test_hmm.c

```
r98922053@linux12:~/hw1 $ cd c_cpp/  
r98922053@linux12:~/hw1/c_cpp $ ls  
hmm.h  Makefile  model_init.txt  modellist.txt  test_hmm.c  
r98922053@linux12:~/hw1/c_cpp $ make  
cc -lm      test_hmm.c  -o test_hmm  
r98922053@linux12:~/hw1/c_cpp $ ./test_hmm  
initial: 6  
0.20000 0.10000 0.20000 0.20000 0.20000 0.10000  
  
transition: 6  
0.30000 0.30000 0.10000 0.10000 0.10000 0.10000  
0.10000 0.30000 0.30000 0.10000 0.10000 0.10000  
0.10000 0.10000 0.30000 0.30000 0.10000 0.10000  
0.10000 0.10000 0.10000 0.30000 0.30000 0.10000  
0.10000 0.10000 0.10000 0.10000 0.30000 0.30000  
0.30000 0.10000 0.10000 0.10000 0.10000 0.30000  
  
observation: 6  
0.20000 0.20000 0.10000 0.10000 0.10000 0.10000  
0.20000 0.20000 0.20000 0.20000 0.10000 0.10000  
0.20000 0.20000 0.20000 0.20000 0.20000 0.20000  
0.20000 0.20000 0.20000 0.20000 0.20000 0.20000  
0.10000 0.10000 0.20000 0.20000 0.20000 0.20000  
0.10000 0.10000 0.10000 0.10000 0.20000 0.20000  
0.405465  
r98922053@linux12:~/hw1/c_cpp $ make clean  
rm -f test_hmm      # type make clean to remove the compiled file  
r98922053@linux12:~/hw1/c_cpp $
```


Input and Output of your programs

► Training algorithm

- input
 - number of iterations
 - initial model (model_init.txt)
 - observed sequences (seq_model_01~05.txt)
- output
 - $\lambda = (A, B, \pi)$ for 5 trained models
 - 5 files of parameters for 5 models (model_01~05.txt)

► Testing algorithm

- input
 - modellist.txt (list of filename of models trained in the previous step)
 - Observed sequences (testing_data1.txt & testing_data2.txt)
- output
 - best answer labels and $P(O|\lambda)$ (result1.txt & result2.txt)

Program Format Example

```
./train iteration model_init.txt seq_model_01.txt  
model_01.txt
```

```
./test modellist.txt testing_data.txt result.txt
```

- ▶ Arguments are NOT fixed, read them during runtime.
(i.e. Use argv in main function to pass the arguments.)
- ▶ The arguments need to be variable path (it is not necessary to be in the directory the program executed).
(e.g. data path may be ~/data/testing_data.txt)

Input Files

```
+ - dsp_hw1/
  + - c_cpp/
    |   + -
  + - modellist.txt    //the list of models to be trained
  + - model_init.txt   //HMM initial models
  + - seq_model_01~05.txt //training data observation
  + - testing_data1.txt //testing data observation
  + - testing_answer.txt //answer for "testing_data1.txt"
  + - testing_data2.txt //testing data without answer
```

Observation Sequence Format

seq_model_01~05.txt / testing_data1.txt

```
ACCDDDDFFCCCCBCFFFCCCCCEDADCCADEFCCCACDDFFCCDDFFCCD  
CABACCAFCCFFCCCDFFCCCCCDFFCDDDDFCDDCCFCCCEFFCCCCBC  
ABACCCDDCCDDDDFBCCCCCDDAACFBCCBCCCCCCCFFCCCCCDBF  
AAABBBCCFFBDCDDFFACDCDFCDDFFFFFCDDFFCCCDCCFFFCDD  
AACCDCCCCCCCCDCEDCBFFFCDCDCDAFBCDCFFCCDCCCEACDBAFF  
CBCCCCDCFFCCFFFBCCACCDCCFCBCDDDCDCCDDBAADCCBFFCC  
CABCAFFFCADCDCCDFCDDFFCDDFFFCDDDFCACCCDCDFFCCAFF  
BAFFFFFFFCCCCDDDFCCACACCCDDDDFFFCBDDCBEADDCCDDACCF  
BACFFCCAGEDCFCCCEFCDDDDFFFCDDDFCCCDCCCADFCBB  
.....
```

Model Format

- model parameters.

(model_init.txt /model_01~05.txt)

	0	1	2	3	4	5
initial: 6	0.22805	0.02915	0.12379	0.18420	0.00000	0.43481
transition: 6						
0	0.36670	0.51269	0.08114	0.00217	0.02003	0.01727
1	0.17125	0.53161	0.26536	0.02538	0.00068	0.00572
2	0.31537	0.08201	0.06787	0.49395	0.00913	0.03167
3	0.24777	0.06364	0.06607	0.48348	0.01540	0.12364
4	0.09149	0.05842	0.00141	0.00303	0.59082	0.25483
5	0.29564	0.06203	0.00153	0.00017	0.38311	0.25753
observation: 6						
A	0.34292	0.55389	0.18097	0.06694	0.01863	0.09414
B	0.08053	0.16186	0.42137	0.02412	0.09857	0.06969
C	0.13727	0.10949	0.28189	0.15020	0.12050	0.37143
D	0.45833	0.19536	0.01585	0.01016	0.07078	0.36145
E	0.00147	0.00072	0.12113	0.76911	0.02559	0.07438
F	0.00002	0.00000	0.00001	0.00001	0.68433	0.04579

$\text{Prob}(q_1=3|HM)$
 $M) = 0.18420$

$\text{Prob}(q_{t+1}=4|q_t=2,$
 $HMM) = 0.00913$

$\text{Prob}(o_t=B|q_t=3,$
 $HMM) = 0.02412$

Model List & Testing Ans. Format

modellist.txt

```
model_01.txt  
model_02.txt  
model_03.txt  
model_04.txt  
model_05.txt
```

testing_answer.txt

```
model_01.txt  
model_05.txt  
model_01.txt  
model_02.txt  
model_02.txt  
model_04.txt  
model_03.txt  
model_05.txt  
model_04.txt  
.....
```



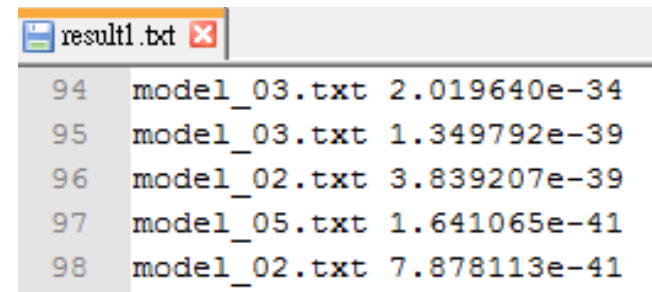
model_01 gives the highest probability on
First test instance (first line in testing_answer.txt)

Output Format

- **result.txt**

- Hypothesis model **and it's likelihood**

model_01.txt	1.0004988e-40
model_05.txt	6.3458389e-34
model_03.txt	1.6022463e-41
.....	

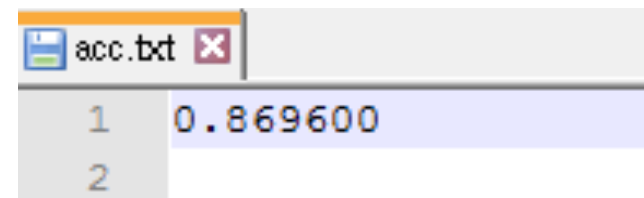


```

94 model_03.txt 2.019640e-34
95 model_03.txt 1.349792e-39
96 model_02.txt 3.839207e-39
97 model_05.txt 1.641065e-41
98 model_02.txt 7.878113e-41
  
```

- **acc.txt**

- Calculate the classification **accuracy** your models obtain on testing data1.
- Only the highest (submitted) accuracy!!!
- One line (number) only
- No need to submit the code for calculating accuracy.



```

1 0.869600
2
  
```

Submit Requirement

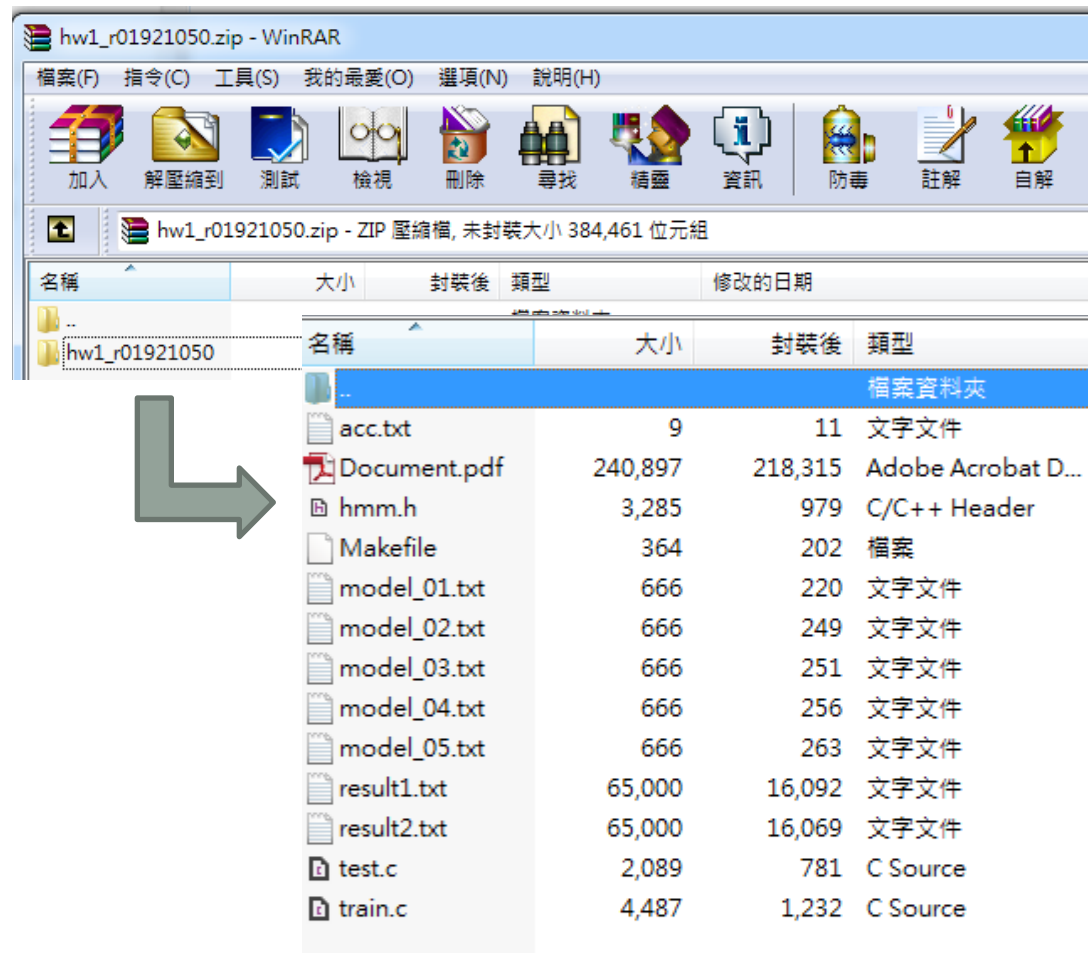
- ▶ Upload to **CEIBA**
- ▶ Your program
 - train.c, test.c, hmm.h, Makefile
- ▶ Your 5 Models After Training
 - model_01~05.txt
- ▶ Testing result and and accuracy
 - result1~2.txt (for testing_data1~2.txt)
 - acc.txt (for testing_data1.txt)
- ▶ Document (pdf) **(No more than 2 pages)**
 - Name, student ID, summary of your results
 - Specify your environment and how to execute.

Submit Requirement

Compress your hw1 into “hw1_[學號].zip”

After unzipping,
it should be

+ - hw1_[學號]/
 + - train.c /.cpp
 + - test.c /.cpp
 + - hmm.h
 + - Makefile
 + - model_01~05.txt
 + - result1~2.txt
 + - acc.txt
 + - Document.pdf (pdf)



Remark

- ▶ Testing environment: CSIE workstation(gcc 8.2).
- ▶ If C++11 is used, add `-std=c++11` in your makefile.
- ▶ You have to make sure **your program is able to compile**(hmm.h should be submitted).
- ▶ The arguments of your program have to be given **in the runtime**(provided by argv in main function).
- ▶ **Do not** compress the directory by **RAR/TAR**.
- ▶ The **testing program** should run in **10 minute**.
- ▶ FAQ : <http://speech.ee.ntu.edu.tw/DSP2018Autumn/hw1/FAQ.html>

Grading Policy

- **Accuracy 30%**
 - **Program 35%**
 - **Report 10%**
 - Environment + how to execute + summary of your program.
 - **File Format 25%**
 - zip & fold name
 - result1~2.txt
 - model_01~05.txt
 - acc.txt
 - makefile
 - Command line (train & test) (see *page. 25*)
- You may get zero point in file format if the format is wrong.
- **Bonus 5%**
 - Impressive analysis in report.

Do Not Cheat!

- Any form of cheating, lying, or plagiarism will not be tolerated!
- We will compare your code with others.
(including students who has enrolled this course)

Contact TA

- If you have any question or need help , send email to ntudigitalspeechprocessingta@gmail.com

Please use the title “[DSP HW1] *your question here*”

Please also C.C. (this address will not reply any email)

r07922013@ntu.edu.tw

- Office Hour: Wednesday 13:20-14:10 電二531劉浩然
(*Please inform me by email if you're coming, thanks!*)